


ECOVE Environment 2019 Q1 Performance Conference

2019.05.28





Agenda

- Review of 2018 & 2019Q1
- Future Outlook
- Summary of 2019Q1 Financial Report



Review of 2018 & 2019Q1



Award

Corporate Governance and CSR

Houli Plant won Top 5% Companies of 2018 National Sustainable 2019 5th Corporate 2018 Environmental **Develop Award Governance Assessment Education Facility Certificate Executive Yuan** FSC **EPA** 2018 Outstanding Green 2018 Outstanding Green 2018 Taiwan Sustainability **Energy Construction Award** Index **Energy Award Tainan City Government Tainan City Government** TAISE 3rd in 2018 Excellence in CSR For 2 consecutive years won 2018 Sustainability Report medium-size enterprise AA1000 Certificate BS8001 Certificate sector SGS BSI Commonwealth



Award

Quality, Safety and Health

For 3 consecutive years won Top Solar Awards MOEA	Tainan Science Park Resource Recycling Center won 2018 Environmental Protection Excellence Award MOST	Tainan Science Park Resource Recycling Center won 2018 OSH Excellence Award MOST		
2018 Environmental Protection Employee Award MOL	2018 OSH Employee Award MOL	2018 Excellence ISH Employee MOL		
Miaoli Plant won 2017 EfW Premium Performance Award EPA	ISO 45001:2018 SGS	2018 Chin-Fang Special Award TIPC		

ECOVE

EfW and Waste Management

Domestic

- Taoyuan Biomass-energy Center BOT
- Tainan Science Park Resource Recycling Center O&M
- 2018~2019 Kaohsiung South District EfW Plant annual overhaul
- 2018~2019 Kaohsiung Central District EfW Plant annual overhaul
- Kaohsiung Central District EfW Plant fire restoration
- Pingtung Kanding EfW Plant annual overhaul
- Taoyuan Airport incineration plant
 pollution control equipment upgrade

Oversea

- Macau EfW Plant O&M
- Macau EfW Plant major equipment upgrade
- Macau EfW Plant kitchen waste treatment facility O&M
- Beijing Haidian EfW Plant O&M supervision
- Shanghai Jinshan EfW Plant O&M supervision
- Shanghai Laogang I & II EfW Plant O&M supervision



Photovoltaic Power

12 Projects in operation

- Ground-mounted: Tainan Landfill*4, Kaohsiung Port*4
- Floating: Chianan Irrigation Association *2
- Rooftop: Taipei MRT Beitou Depot, CTCI-Mech Dalin Plant

15 Projects in construction

- Ground-mounted: Tainan Landfill*4, Chiayi Landfill, Hualian Landfill, Miaoli Civil Aviation Authority
- Rooftop: Changshing Water
 Purification Plant, Taoyuan Metro
 Luju Depot, THSR Taoyuan Station,
 THSR Liougu Depot
- Floating: THSR Wujih and Tzuoying Station Flood Pond, Kaohsiung Metro North and Daliau Depot Flood Pond



Recycling

 New Taipei City gravel contact oxidation plant and Zhong Gang Water Resource Center O&M, total capacity is 136,700CMD





Others

- Taoyuan Airport T3 air bridge maintenance
- Kaohsiung Metro environment control system maintenance
- Taoyuan Metro environment control and utility system maintenance
- Taoyuan Airport high voltage supply system maintenance
- Taoyuan Airport Metro utility system maintenance



Others

- ESEC PV Plant maintenance
- Tainan City Mobile Incineration
- Kaohsiung General Hospital air conditioning system maintenance
- Kaohsiung Quarantine Department Quarantine Processing Center operation
- Kaohsiung Public Works Department National Road Common Pipeline Management

10



EfW and Waste Management

Domestic

- The government promotes the EfW plant revamping for life extension, such as Kaohsiung South District, Tainan Chengxi and other EfW plants
- Special wastes treatment plant is not easy to set up, will focus on revamping, such as Tainan Science Park Resource Recycling Center
- Waste multi-purpose treatment plan, such as total solution treatment facility,



Oversea

- In conjunction with the government's southward policy, participate in Southeast Asian regional tenders, such as Vietnam, India etc.
- Strive for China supervision business



MBT etc

Photovoltaic Power

Domestic

- Government target of 20GW solar by 2025
- In addition to the government-led tenders, will actively evaluate investment opportunities in large-scale cases



Oversea

- Continue to pay attention to market trends in the U.S. and Southeast Asia, carefully select investment targets.
 Several projects are under evaluation
- The U.S. market is not affected by the Trump administration and still actively promotes renewable energy. For example, California set goal of 100% renewable energy by 2045, and New Jersey set goal of 50% renewable energy by 2030
- Vietnam has established a tariff subsidy mechanism to encourage investment in solar power plants, with a targeted capacity of 12 GW by 2030

Recycling

Water Treatment	 In addition to Fengshanxi and Linhai Reclaimed Water Plant, there are still plans for the construction of reclaimed water plants in Taoyuan North District and Tainan Science Park
Waste Solvent	 W-IPA recycling plant is under commissioning. Following tsmc expansion plan, the volume of waste is expected to increase Continue to develop other waste solvent recycling projects on a market scale
Organic Waste	 Invest Taoyuan Biomass Energy Center. Will continuously expand organic waste treatment business Affected by the African swine fever, the government actively promoted kitchen AD power generation facilities. In addition to the Tainan case, there are also plans for construction in Taipei, Kaohsiung and Yilan
Others	 Due to the trend of the circular economy, the demand for self- recycling facilities is increasing and create related business opportunities



Others

- Active development of track construction everywhere, such as Taoyuan, Taichung, New Taipei City and other MRT planning. Will continue strive for business
- Taoyuan Airport T3 is expected to be completed in 2022. Will extend the success experience of the air bridge and other core equipment to Taoyuan Aerotropolis
- Strive for Macau light railway project



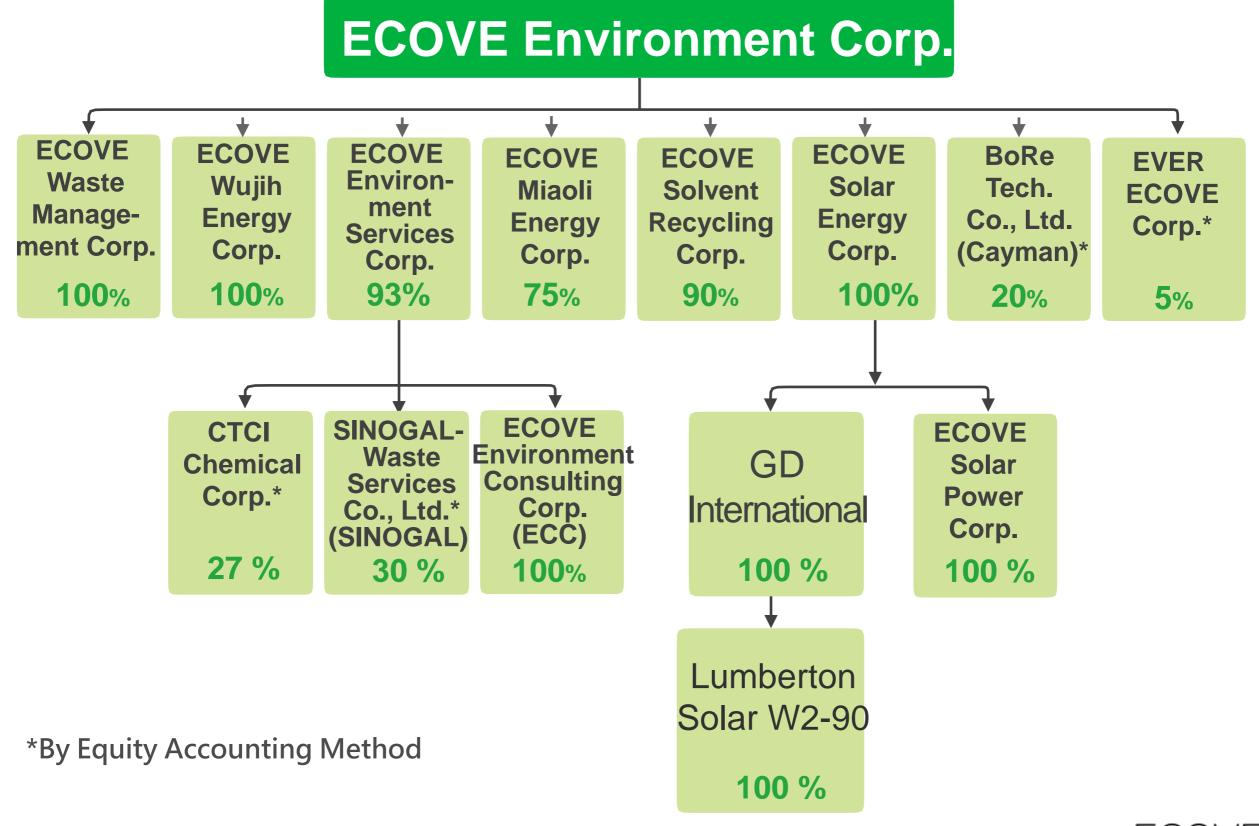




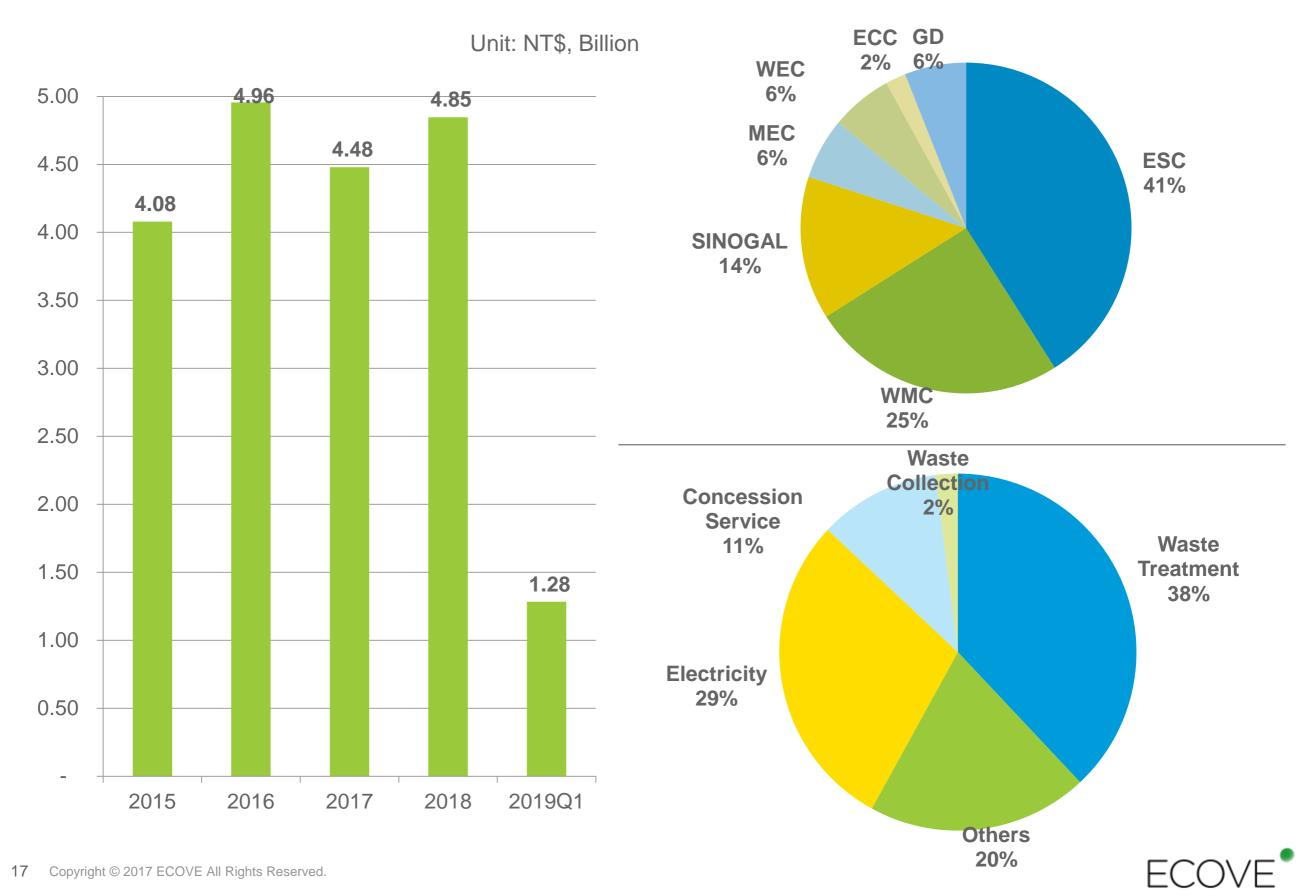
Summary of 2019Q1 Financial Report



Investment Structure



Consolidated Revenue Breakdown



2019Q1 Consolidated Income Statement

Unit: NT\$, Thousand

	<u>2019Q1</u>		<u>2018Q1</u>		YOY
Operating Revenue	1,283,837	100.0%	1,188,112	100.0%	8.1%
Operating Costs	(942,851)	-73.4%	(847,654)	-71.3%	11.2%
Gross Profit	340,986	26.6%	340,458	28.7%	0.2%
Operating Expenses	(48,060)	-3.7%	(48,388)	-4.1%	-0.7%
Operating Profit	292,926	22.8%	292,070	24.6%	0.3%
Total Non-Operating Income and Expenses	8,279	0.6%	14,141	1.2%	-41.5%
Profit before income tax	301,205	23.5%	306,211	25.7%	-1.6%
Income Tax Expense	(56,768)	-4.4%	(85,459)	-7.2%	-33.6%
Profit for the period	244,437	19.0%	220,752	18.5%	10.7%
Profit attributable to Owners of the parent	196,577	15.3%	179,286	15.1%	9.6%
EPS After Tax (TWD)	2.93		2.68		9.3%



2019Q1 Consolidated Balance Sheet

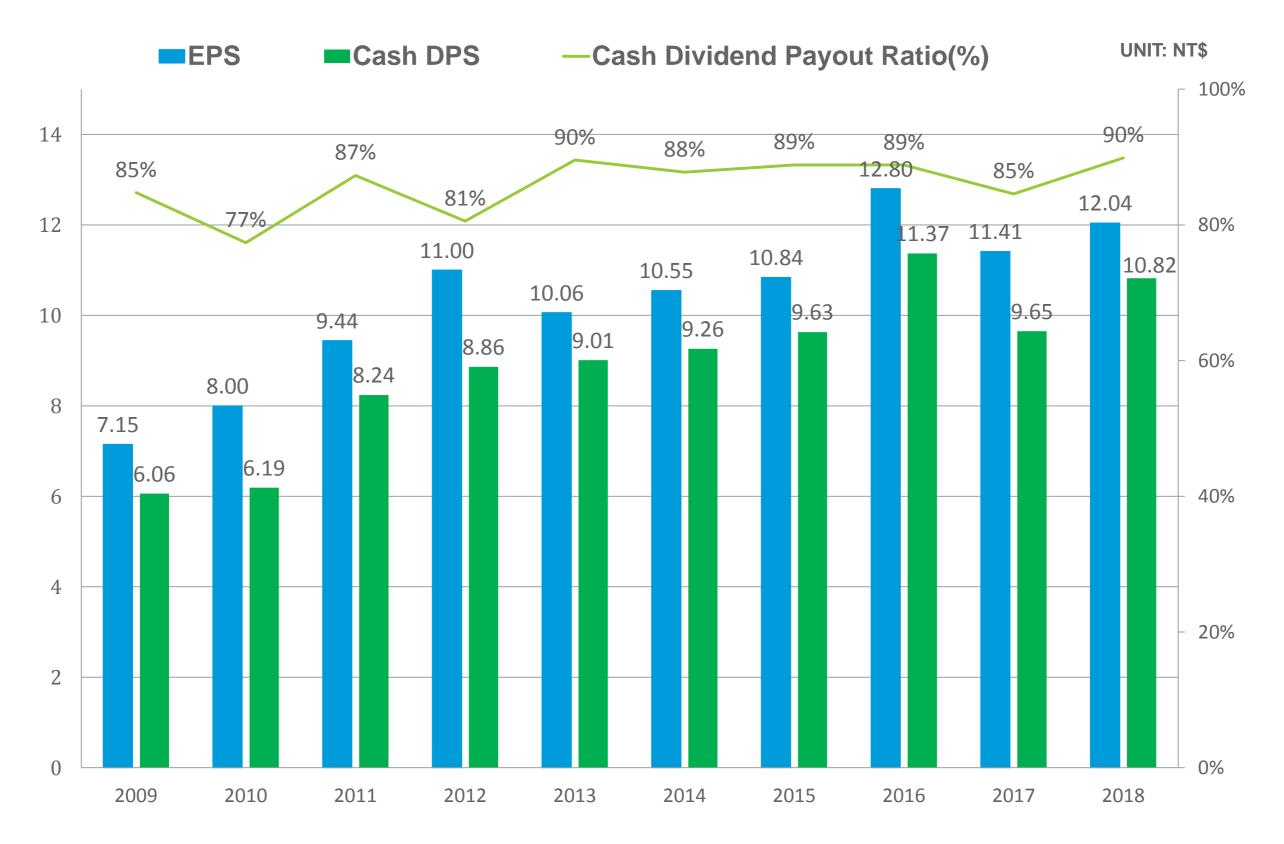
Unit: NT\$, Thousand

	2019/3/31		<u>2018/3/31</u>	
Current assets*	3,820,332	40%	4,202,733	56%
Non-current assets	5,660,221	60%	3,359,324	44%
Total assets	9,480,553	100%	7,562,057	100%
Current liabilities	1,466,318	15%	1,706,724	23%
Non-current liabilities	2,328,776	25%	538,489	7%
Total Liabilities	3,795,094	40%	2,245,213	30%
Equity attributable to owners of the parent	5,093,852	54%	4,862,552	64%
Non-controlling interest	591,607	6%	454,292	6%
Total equity	5,685,459	60%	5,316,844	70%
Total liabilities and equity	9,480,553	100%	7,562,057	100%

* Cash and cash equivalents:NT\$1.82bn.



Dividend Payout



ECC





21 Copyright © 2017 ECOVE All Rights Reserved.